

Printed By:Jonathan Kerr Date Printed:March 09, 2016

Live Report : Ocean Mechanical Inc

D-U-N-S® Number: 24-325-7271

Endorsement/Billing Reference: kerrj@dnb.com

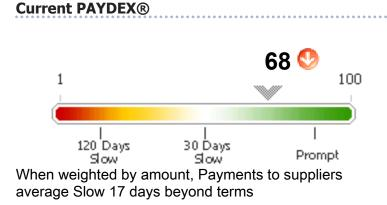
D&B Address			Endorsement :	kerrj@dnb.com
	665 Millway Ave Unit 4 &5 Concord, ON, CA - L4K 3T8	Location Type Single Location Web		
Phone	905-760-1343			
Fax	905-760-7842			

Company Summary

Currency: Shown in CAD unless otherwise indicated

Score Bar





Michael Dicio President	
Year Started	2006
Employees	20
SIC	1711
Line of business	Contractors, plumbing repair
Record	Incomplete
D&B Rating	



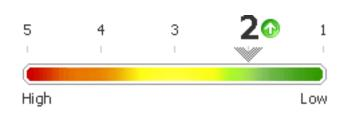


No public filings data is currently available.

1

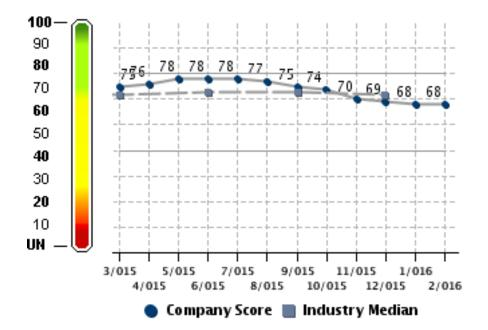
Financial Stress Score Class

Commercial Credit Score Class





PAYDEX® Trend Chart



Currency: Shown in CAD unless otherwise indicated

Predictive Scores

D&B Viability Rating Summary

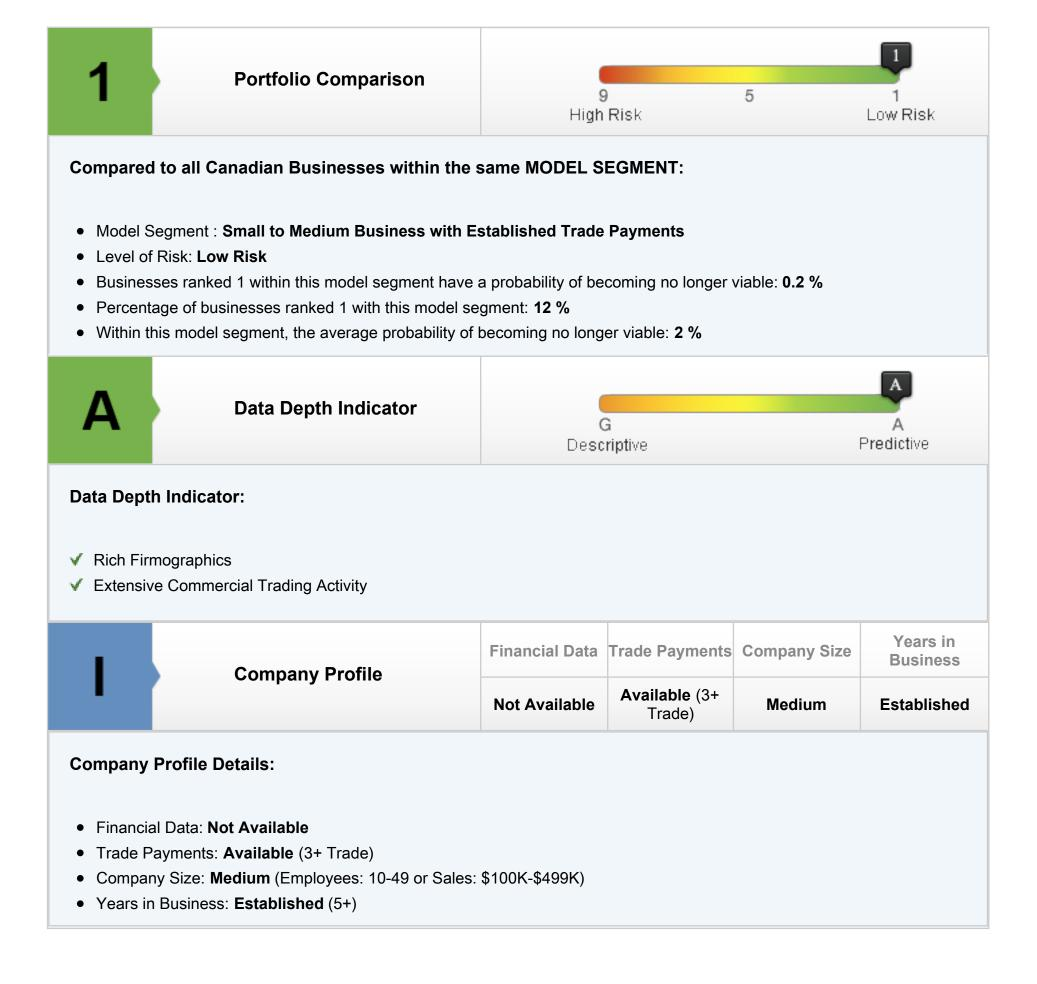
The D&B Viability Rating uses D&B's proprietary analytics to compare the most predictive business risk indicators and deliver a highly reliable assessment of the probability that a company will go out of business, become dormant/inactive, or file for bankruptcy/insolvency within the next 12 months. The D&B Viability Rating is made up of 4 components:

.....

9 5 1	1 Viability Score			1
		9 High Risk	5	1 Low Risk

Compared to All Canadian Businesses within the D&B Database:

- Level of Risk: Low Risk
- Businesses ranked 1 have a probability of becoming no longer viable: 0.3 %
- Percentage of businesses ranked 1: 14 %
- Across all Canadian businesses, the average probability of becoming no longer viable: 4 %



Credit Capacity Summary

This credit rating was assigned because of D&Bs assessment of the companys financial ratios and its cash flow. For more information, see the "D&B Rating Key.".

Current Rating --

Total Employees

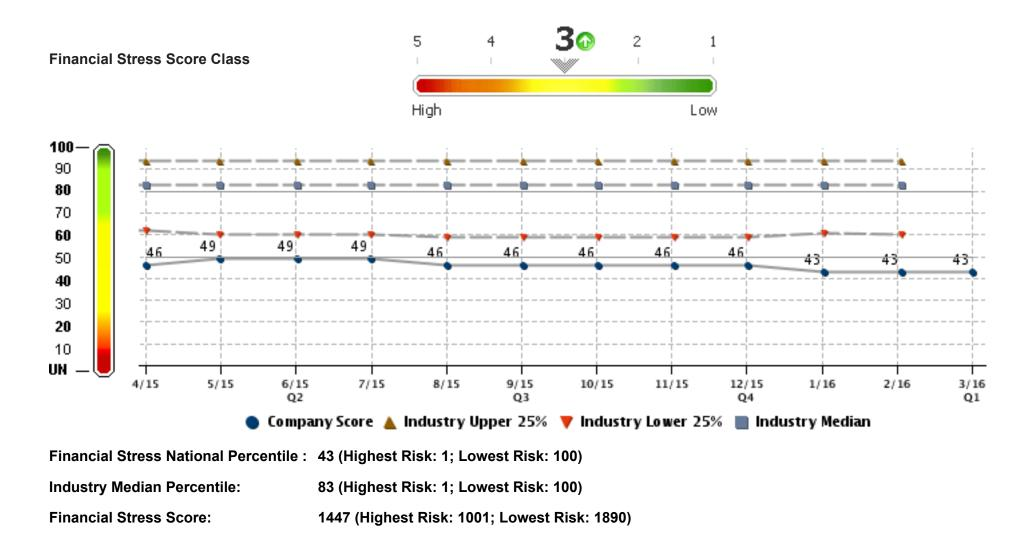
Net Worth

N/A

Payment Activity:Based on 25 experiences.Average High Credit:N/A

Largest High Credit: 15,000

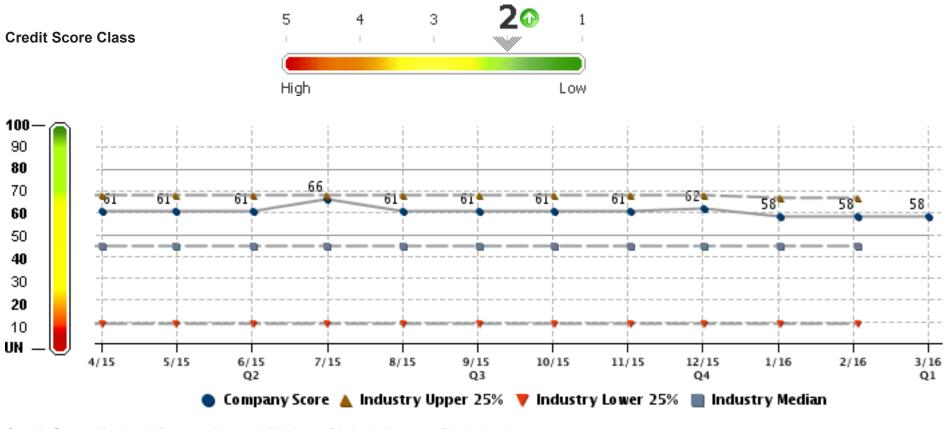
Financial Stress Class Summary



The Financial Stress Class of this business is based on the following factors:

D&B does not hold current financial information on this business Subject usually settles accounts with less than 30 days delay. Payment info indicates slow payments or negative comments No record of open suits/liens/judgements in D&B files in 3 years Recently established and trying to consolidate market position Number of employees suggests potential higher risk

Credit Score Class Summary



4

Credit Score National Percentile:	58 (Highest Risk: 1; Lowest Risk: 100)
Industry Median Percentile:	45 (Highest Risk: 1; Lowest Risk: 100)

Credit Score: 512 (Highest Risk: 101; Lowest Risk: 690)

Bad Rate:

5

The Credit Score Class of this business is based on the following factors:

Payment information indicates no negative payment comments No record of open suits/liens/judgements in D&B files in 3 years The business operates in a low risk industry. Number of employees suggests potential lower risk

Trade Payments

Currency: Shown in CAD unless otherwise indicated

D&B PAYDEX®

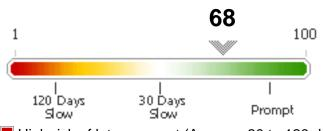
The D&B PAYDEX is a unique, weighted indicator of payment performance based on payment experiences as reported to D&B by trade references. Learn more about the D&B PAYDEX.

Current Paydex is	68	Slow 17 days beyond terms
Industry Median is	72	
Payment Trend currently is	0	down, compared to 3 month ago.

Indications of slowness can be the result of dispute over merchandise, skipped invoices etc. Accounts are sometimes placed for collection even though the existence or amount of the debt is disputed.

Total payment Experiences in D&Bs File (HQ)	25
Payments Within Terms (not weighted)	70 %
Total Placed For Collection	0
High Credit Average	N/A
Largest High Credit	15,000
Highest Now Owing	15,000

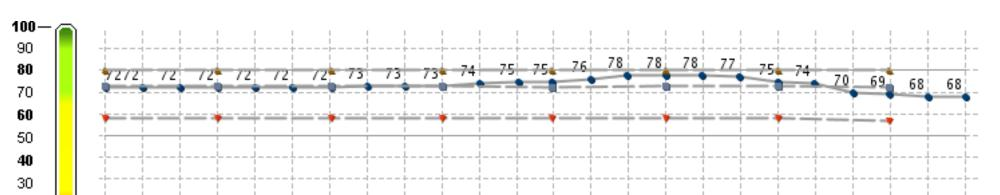
Current PAYDEX



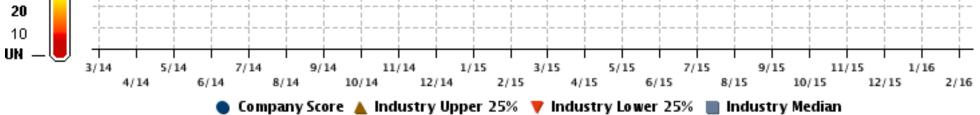
High risk of late payment (Average 30 to 120 days beyond terms)

Medium risk of late payment (Average 30 days or less beyond terms)

Low risk of late payment (Average prompt to 30+ days sooner)
When weighted by amount, Payments to suppliers average Slow 17 days beyond terms



PAYDEX® Yearly Trend - 24 Month PAYDEX®



- >Top Quartile 80
- >Industry Median 72

>Bottom Quartile 57



					Days S	low	
	# Payment Experiences	\$ Total Amount	% Prompt	<31	31-60	61-90	90>
					(%)	1	
12 months ending Mar 2016	22	78,250	54 %	46	0	0	0
3 months ending Mar 2016	16	73,650	52 %	48	0	0	0
Credit Extended							
Over 100,000	0	0	0 %	0	0	0	0
50,000 - 99,999	0	0	0 %	0	0	0	0
15,000 - 49,999	2	30,000	100 %	0	0	0	0
5,000 - 14,999	4	34,000	0 %	100	0	0	0
1,000 - 4,999	5	11,000	82 %	18	0	0	0
Under 1000	11	3,250	100 %	0	0	0	0
Trade at Net terms	6	6,600	70 %	30	0	0	0
Trade at Discount	0	0	0 %	0	0	0	0
Cash Experiences	0	0					
Placed for Collection	0	0					
Unfavorable Comments	0	0					

Industry Payments

The highest Now Owes on file is 15000 The Highest Past Due on file is 2500

Below is an overview of the companys currency-weighted payments, segmented by its suppliers primary industries::

	Total		largost	Within	Days Slow	ı		
	Revd	Total Amts	Largest High	Terms	<31	31-60	61-90	90>
	(#)		Credit	(%)	(%)			
Top Industries								
BUS FINANCING CO	5	35,800	15,000	100	0	0	0	0
WHL PLUMB&HEAT EQP	5	34,250	10,000	1	99	0	0	0
EQUIP RENTAL&LEASNG	5	6,200	2,000	68	32	0	0	0
MFR INDUSTRL GASES	5	1,000	200	100	0	0	0	0
WHL PETROLEUM&PDTS	2	14,000	7,000	100	0	0	0	0
WHL A/C&HEATNG EQP	1	400	400	100	0	0	0	0
PETROLEUM REFINING	1	200	200	100	0	0	0	0
INTERNATIONAL TRADE	1	600	600	100	0	0	0	0

Other payment categories

Cash Experiences	0	00
------------------	---	----

Payment Records Unknown	0	0 0
Unfavorable Comments	0	0 0
Placed For Collection	0	N/A

Accounts are sometimes placed for collection even though the existence or amount of the debt is disputed.

Indications of slowness can be result of dispute over merchandise, skipped invoices etc.

Detailed payment history for this company



(mm/yy)						(month)
02/16	Ppt	200	0	0		12
	Ppt	250	0	0		3
	Ppt	400	400	0	Net 30 days	1
	Ppt	800	800	0		1
	Ppt	1,500	1,500	0		1
	Ppt	15,000	15,000	0		1
	Ppt	600	600	0		1
	Slow 30	7,000	1,500	600		1
	Slow 30	10,000	0	0		5
01/16	Ppt	200	0	0		12
	Ppt	3,500	3,500	0		1
	Ppt	15,000	15,000	0		1
	Ppt-Slow 30	2,000	250	100	Net 30 days	1
	Slow 30	7,000	3,000	2,500		1
	Slow 30	10,000	0	0		5
12/15	Ppt	200	0	0		5
11/15	Ppt	200	0	0		5
10/15	Ppt	200	0	0		3
	Ppt-Slow 30	2,000	1,000	1,000	Net 30 days	1
09/15	Ppt	2,000	2,000	0	Net 30 days	1
06/15	Ppt	100	100	0	Net 30 days	1
05/15	Ppt	100	0	0	Net 30 days	3
01/15	Ppt	7,000	4,500	0	Net 30 days	1
12/14	Ppt	7,000	0	0	Net 30 days	3
02/14	Ppt	200	200	0		1

Payments Detail Key : 30 or more days beyond terms

Payment experiences reflect how bills are paid in relation to the terms granted. In some instances payment beyond terms can be the result of disputes over merchandise, skipped invoices, etc.

Public Filings

Currency: Shown in CAD unless otherwise indicated

Other Filings

Financing Events

Financing Type	Personal Property Security Act
Filing Name	OCEAN MECHANICAL INC.
Assets Covered	Equipment
File Number	698417703
Date Filed	2014-07-29
Creditor	FORD CREDIT CANADA LEASING, A DIVISION OF CANADIAN
Financing Type	Personal Property Security Act
Financing Type Filing Name	Personal Property Security Act OCEAN MECHANICAL INC
• • •	
Filing Name	OCEAN MECHANICAL INC

Date Filed	2012-02-23
Creditor	FORD CREDIT CANADA LIMITED
Financing Type	Personal Property Security Act
Filing Name	OCEAN MECHANICAL INC.
Assets Covered	Equipment
File Number	690105267
Date Filed	2013-09-09
Creditor	FORD CREDIT CANADA LEASING, A DIVISION OF CANADIAN
Financing Type	Personal Property Security Act
Filing Name	OCEAN MECHANICAL INC
Assets Covered	Equipment
File Number	673373862
Date Filed	2011-10-03
Creditor	FORD CREDIT CANADA LEASING, A DIVISION OF CANADIAN
Financing Type	Personal Property Security Act
Filing Name	OCEAN MECHANICAL INC
Assets Covered	Equipment
File Number	660203487
Date Filed	2010-03-31
Creditor	FORD CREDIT CANADA LIMITED
Financing Type	Personal Property Security Act
Filing Name	OCEAN MECHANICAL INC.
Assets Covered	Equipment
File Number	654616539
Date Filed	2009-07-02
Creditor	FORD CREDIT CANADA LEASING, A DIVISION OF CANADIAN
Financing Type	Personal Property Security Act
Filing Name	OCEAN MECHANICAL INC.
Assets Covered	Equipment
File Number	654616548
Date Filed	2009-07-02
Creditor	FORD CREDIT CANADA LEASING, A DIVISION OF CANADIAN

Financing Type	Personal Property Security Act
Filing Name	OCEAN MECHANICAL INC
Assets Covered	Equipment
File Number	640876662
Date Filed	2007-11-22
Creditor	FORD CREDIT CANADA LEASING, A DIVISION OF CANADIAN

Financing Type	Personal Property Security Act		
Filing Name	OCEAN MECHANICAL INC		
Assets Covered	Book Debts		
File Number	640579779		
Date Filed	2007-11-08		

Creditor	THE BANK OF NOVA SCOTIA - TORONTO DOCUMENT CENTRE
Financing Type	Personal Property Security Act
Filing Name	OCEAN MECHANICAL INC
Assets Covered	Equipment
File Number	633116259
Date Filed	2007-02-28
Creditor	FORD CREDIT CANADA LEASING, A DIVISION OF CANADIAN
Financing Type	Personal Property Security Act
Filing Name	OCEAN MECHANICAL INC
Assets Covered	Equipment
File Number	633116268
Date Filed	2007-02-28
Creditor	FORD CREDIT CANADA LEASING, A DIVISION OF CANADIAN

History & Operations

Currency: Shown in CAD unless otherwise indicated

Company Overview

Company Name	Ocean Mechanical Inc	
Address	665 Millway Ave Unit 4 &5 Concord , ON - L4K 3T8	
Phone	905 - 760 - 1343	
Fax	905 - 760 - 7842	

History

.

Principals and Management

Dicio, Michael President, Director. Active since 2006. In current position since 2006.

Baltassini, Rick Vice President, General Manager, Director. Active since 2006. In current position since 2006.

BACKGROUND / OWNERSHIP

Corporation. Registered ON law Feb 09 2006.

Business Commenced On Feb-09-2006

Present Control Succeeded 2006

Operations

Total Employees

20

SIC

1711 0012 Contractors, plumbing repair 50 %1711 0013 Contractors, plumbing 50 %

Principal Clients	Commerical Entities, General Public		
Principal Territory	Local		
Principal Selling Terms	Cash, Net 30		
Facilities	Owns Frame building 5 Vehicles		
Location	Industrial		

Bank Reference

Royal Bank 131 Woodbridge Ave , Woodbridge , ON TEL 905 - 851 - 2284

Financials

Currency: Shown in CAD unless otherwise indicated

D&B Financial Statements

Currently the D&B database does not have a Financial Statement for this company

Nov 26 2015 Attempts to contact principals(s) were unsuccessful

Key Business Ratios

Based on this Number of Establishments 12

	The Business	Industry Median	Industry Quartile
Profitability			
Return on Sales %	UN	2.46	UN
Return on Net Worth %	UN	9.46	UN
Return on Assets	UN	10.09	UN
Short-Term Solvency			
Current Ratio	UN	1.53	UN
Quick Ratio	UN	1.38	UN
Current Liabilities/Net Worth	UN	93.7	UN
Current Liabilities/Inventory	UN	630.31	UN
Fixed Assets / Net Worth	UN	23.35	UN
Efficiency			
Assets to Sales %	UN	42.2	UN
Sales / Net Working Capital	UN	4.61	UN
Collection Period	UN	70.14	UN
Sales/Inventory	UN	31.63	UN
Accounts Payable/Sales	UN	8.91	UN
Utilization			
Total Liabilities / Net Worth (%)	UN	193.64	UN

Request Financial Statements

Request Financial Statements

Requested financials are provided byOcean Mechanical Incand are not DUNSRight certified.

This information may not be reproduced in whole or in part by any means of reproduction.

11